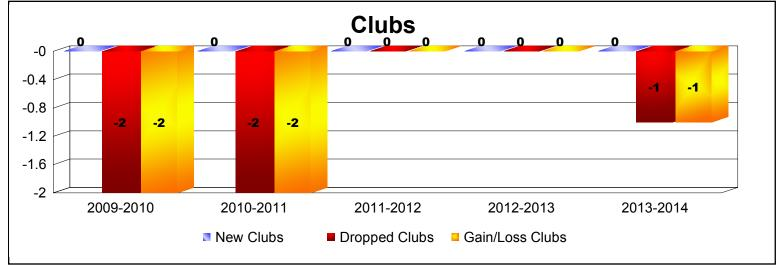
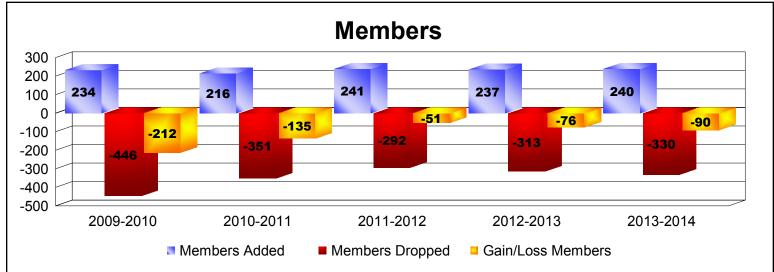
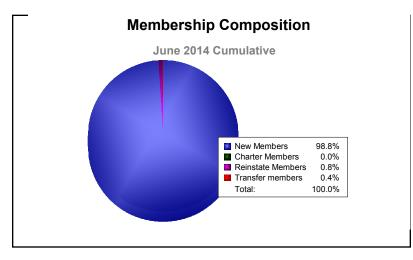
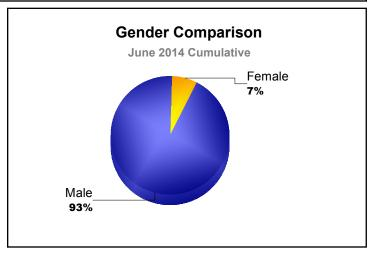
District 336 C
As of June 2014 Cumulative

Year	New Clubs	Dropped Clubs	Gain/ Loss Clubs	New Members	Charter Members	Reinstate Members	Transfer Members	Total Member Added	Total Members Dropped	Gain/ Loss Members
2009-2010	0	-2	-2	218	0	2	14	234	-446	-212
2010-2011	0	-2	-2	210	0	2	4	216	-351	-135
2011-2012	0	0	0	235	0	2	4	241	-292	-51
2012-2013	0	0	0	230	0	2	5	237	-313	-76
2013-2014	0	-1	-1	237	0	2	1	240	-330	-90
Average	0	-1	-1	226	0	2	6	234	-346	-113









MBR0065 Page 1 of 1 9/2/2014 12:30:44PM